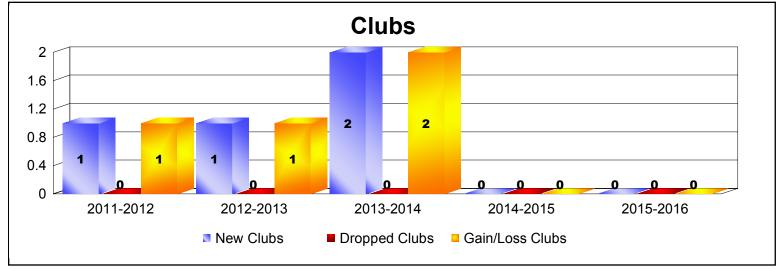
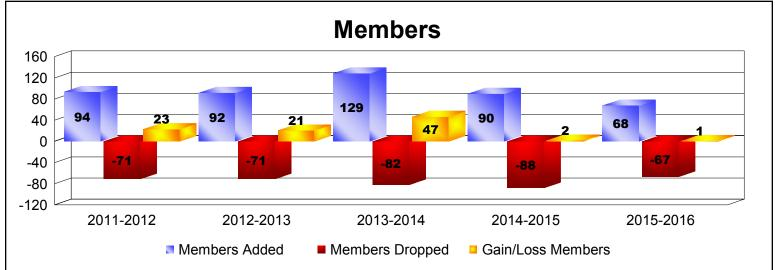
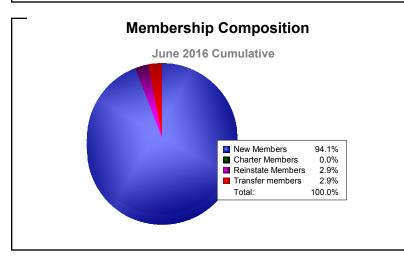
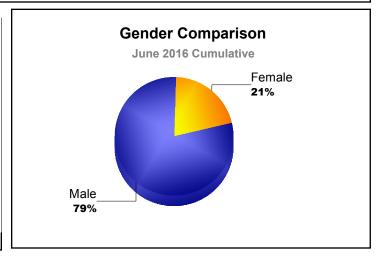
District 111NB As of June 2016 Cumulative

Year	New Clubs	Dropped Clubs	Gain/ Loss Clubs	New Members	Charter Members	Reinstate Members	Transfer Members	Total Member Added	Total Members Dropped	Gain/ Loss Members
2011-2012	1	0	1	67	22	1	4	94	-71	23
2012-2013	1	0	1	69	21	1	1	92	-71	21
2013-2014	2	0	2	84	40	0	5	129	-82	47
2014-2015	0	0	0	82	0	0	8	90	-88	2
2015-2016	0	0	0	64	0	2	2	68	-67	1
Average	1	0	1	73	17	1	4	95	-76	19









MBR0065 Page 1 of 1 9/15/2016 10:42:43AM